2024 Coastal Vegetable Disease Update

Yu-Chen Wang

Plant Pathology Advisor, UC Cooperative Extension Monterey, Santa Cruz, and San Benito Counties



Outline

Lettuce new and emerging diseases

Broccoli pin rot fungicide trial

Wet winter of 2023

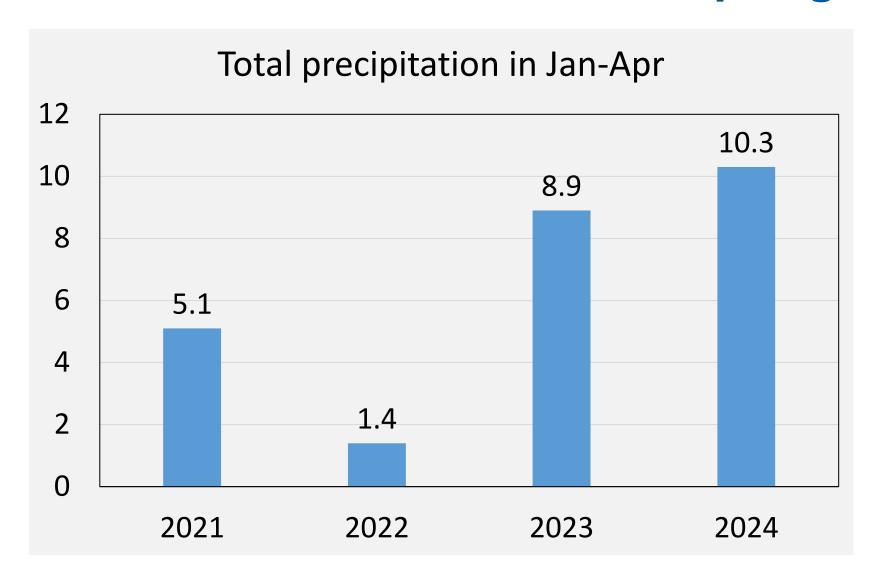




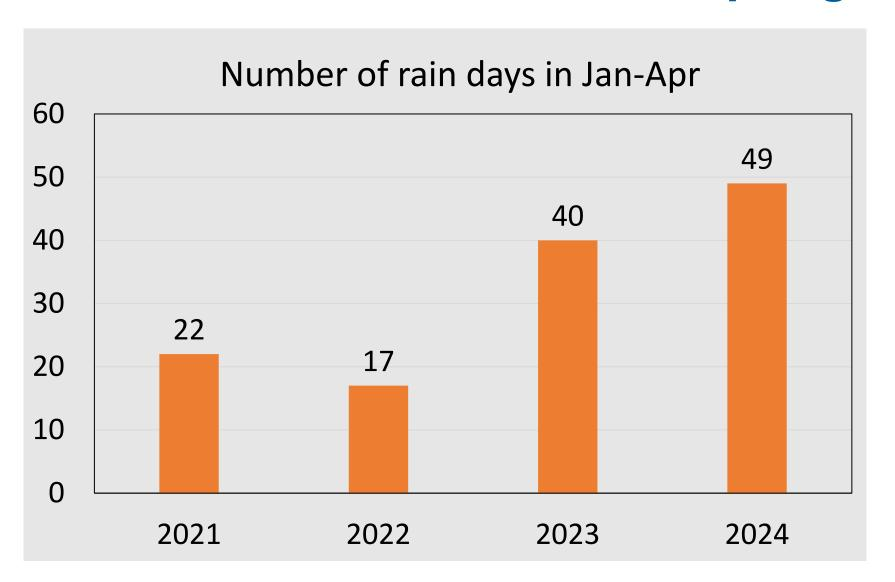
Photo by Ag Alert

Photo by KTVU FOX


2023 & 2024: wet winter and spring



2023 & 2024: wet winter and spring



2024: severe lettuce anthracnose and celery late blight






Phytophthora stem rot on lettuce?

 In 2023, a report of a noticeable die-out of romaine lettuce

- Sample was processed with UCCE Monterey County diagnostic lab
- Phytophthora sp. was recovered.
- New to Salinas Valley- conduct pathogenicity test



Confirmed its pathogenicity





Wei Belisle, CDFA



Suzanne Latham, CDFA



Cheryl Blomquist, CDFA



Tyler Bourret, USDA

Confirmed its pathogenicity







An emerging disease

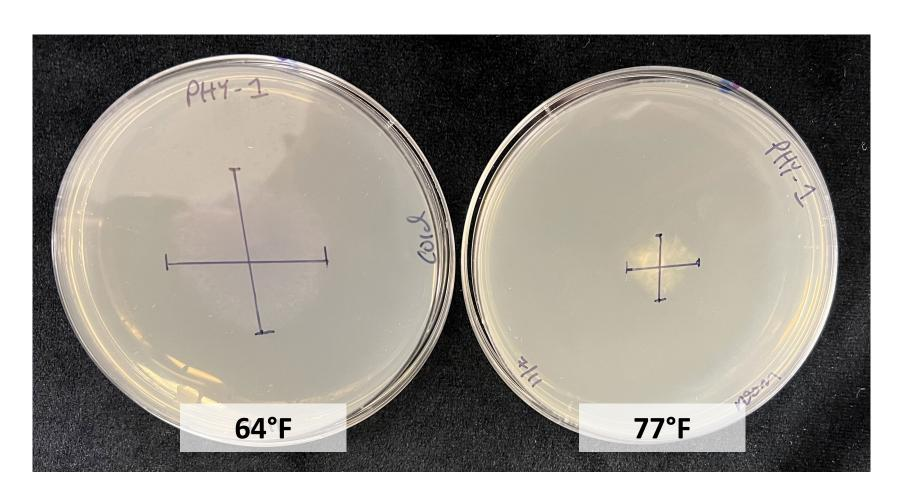
- In 2024, 5%-75% loss in other four fields
 - Gonzales and Soledad
 - Romaine and iceberg
 - Infect young plants
 - Spring (March-May)







It prefers cold weather



Conclusions and potential future work

Lettuce Phytophthora stem rot:

- Mostly observed in spring. Might be severe after the wet winter.
- Disease seems to be variety dependent; some varieties are highly susceptible.
- Fungicides are not labeled for Phytophthora in CA lettuce.

Lettuce ammonium toxicity: a common disorder in spring



- Symptoms
 - Stunted, temporary leaf wilting
 - Root vascular discoloration (red, brown, black), hollow
- Young plants



Lettuce ammonium toxicity: a common disorder in spring

- Cool soil temperatures is favorable to the buildup of ammonium
 - Nitrification slows down



 Using ammonium containing nitrogen fertilizers or fertilizers (urea) that are converted to ammonium



Lettuce Fusarium wilt









Comparison of symptoms

Adapted from Smith and Koike 2015

	Ammonium toxicity	Phytophthora stem rot	Fusarium wilt
Time of year	Early spring	Spring	Summer through fall
Stunted young plants	Yes	Yes	Yes
Root vascular discoloration	Red, brown, black	Brown, black	Red, brown
Root exterior surface	White, healthy	White, healthy	White, healthy
Affect mature plants	No	Yes	Yes
Field distribution	Random, scattered	In patches	In patches

Confidential diagnostic service

- Supported by California Leafy Greens Research Board
- UCCE Monterey office
- 1432 Abbott St. Salinas, CA





Broccoli pin rot



One of the causes of pin rot: Alternaria head rot

- Caused by fungi Alternaria spp.
- Head rot: yellow spots and turn brown and black spread from bud to stem











Cauliflower Alternaria head rot





Alternaria leaf spot

- Caused by fungi Alternaria spp.
- Leaf spot: round, target-spot lesions; shot-holes









Downy mildew



2023 Fall on-farm fungicide trial (Broccoli Alternaria head rot)

- Plot size: 30 ft*40 inch, one untreated bed on each side, 4 reps
- CO₂ backpack sprayer
- 30 psi
- 35 gpa
- Double TeeJet 8004E flat fan nozzles
- Non-ionic surfactant Dyne-Amic 0.08% v/v



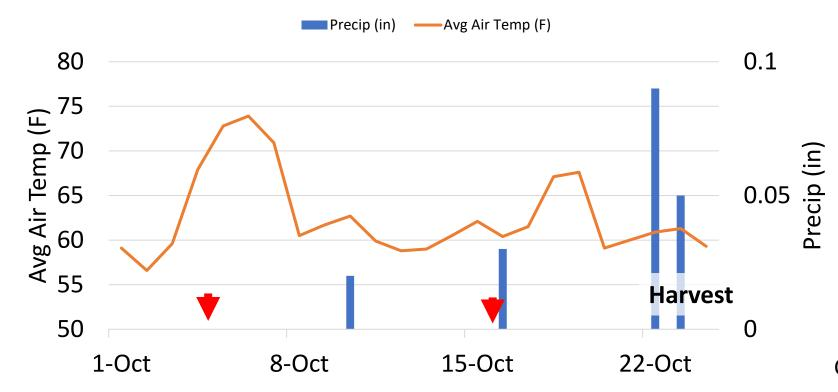
Seven products tested

Product and rate/A	Active ingredient	FRAC group	PHI (day)
Nontreated	_	-	
Endura 9 oz	Boscalid	7	0
Fontelis 30 fl oz	Penthiopyrad	7	0
Quadris 15.5 fl oz	Azoxystrobin	11	0
Cabrio 16 oz	Pyraclostrobin	11	0
Priaxor 8.2 fl oz	Fluxapyroxad	7 11	3
PHAXOI 8.2 II 0Z	Pyraclostrobin	7, 11	
Lynn Congotion 7 6 fl or	Fluopyram	7 11	0
Luna Sensation 7.6 fl oz	Trifloxystrobin	7, 11	
Minaria Duine a 11 4 a =	Pydiflumetofen	7 12	7
Miravis Prime 11.4 oz	Fludioxonil	7, 12	/

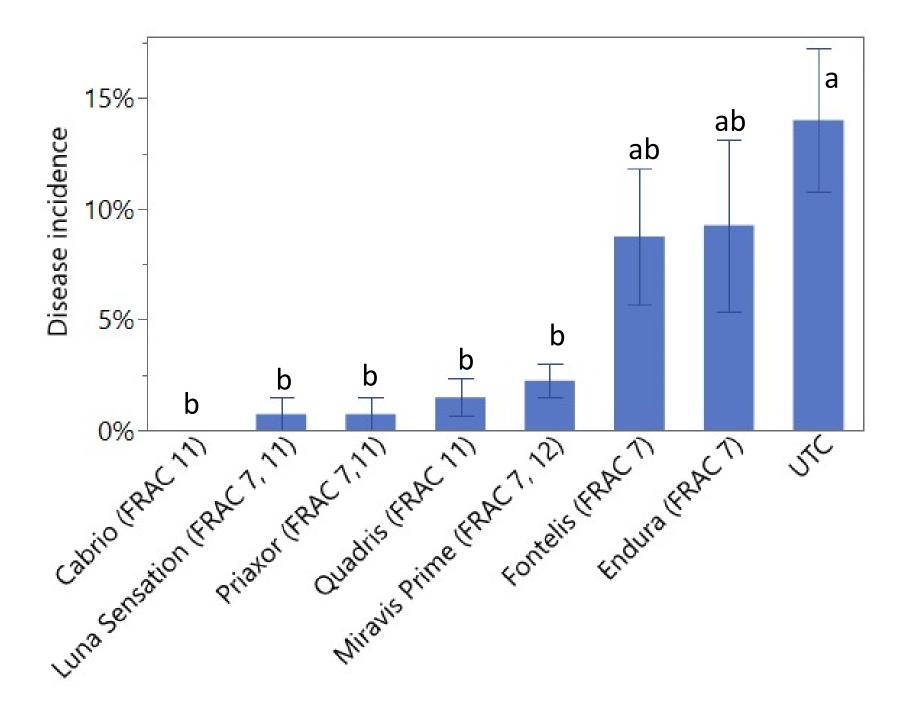
2023 Fall on-farm fungicide trial

- Two fungicide application
 - Oct. 4: head diameter 1 inch
 - Oct. 16: 7 days before harvest
- Disease incidence (%) within the middle 15 ft of the plot






CIMIS 214: Salinas South



Other management?

- Clean seed
- Crop rotation: pathogen survives on undecomposed crop residue
- Use drip irrigation instead of overhead irrigation

Variety with lumpy broccoli head is more susceptible



SALINAS VALLEY AGRICULTURE



Highlighting agricultural developments, problems, research, & issues for central coast CA

Alternaria head rot (pin rot) of broccoli and research update on fungicide evaluation

Author: Yu-Chen Wang

Published on: January 5, 2024

Broccoli head rot, also known as pin rot, can cause significant problems, especially in fall broccoli production in Salinas Valley. Two types of head rot are affecting broccoli, including bacterial head rot and Alternaria head rot (Koike 2010). Differences between those two types can be seen in the previous blog post: https://ucanr.edu/blogs/blogcore/postdetail.cfm?postnum=3861. Here we focus on the Alternaria head rot, caused by the fungi *Alternaria* spp.

Symptoms. All aboveground parts of broccoli are subject to infection including heads and leaves. Head rot symptoms start as yellow spots and then turn brown and black (photo 1). The infection can spread from buds to stems (photo 2). With secondary bacteria or fungi infection, further decay occurs. The initial yellow spots resemble brown bead (photo 3), a broccoli disorder that can potentially be caused by excessive temperature, poor growth, or nutrient and water deficiency. However, the brown bead doesn't rot the stem, and no sign of fungi is presented on the buds. For uncertain cases, scraping the buds to see if the stem rot or fungi are presented is a useful technique. Leaf spot symptoms start as small yellow spots on the old leaves and then form dark, concentrical rings like a target (photo 4). The old spots may become brittle and split open or fall out as shot holes. The high number of leaf spots per plant indicates a higher disease pressure and could be a signal for fungicide application.










UNIVERSITY OF CALIFORNIA Agriculture and Natural Resources

Acknowledgments

- California Leafy Greens Research Board
- University of California Cooperative Extension Richard Smith, Michael Cahn, Mark Bolda Jack Koster, Carlos Rodriguez
- Kelley Richardson (USDA); Alex Putman (UCR)
- Additional thanks to growers, PCAs, and other industry professionals



Thank you! Questions?



yckwang@ucanr.edu

Subscribe to the Salinas Valley Agriculture blog!

