Managing Botryosphaeria and Phomopsis Cankers of Walnut

Themis J. Michailides

David Morgan

Dan Felts

Ryan Puckett

Michael Luna

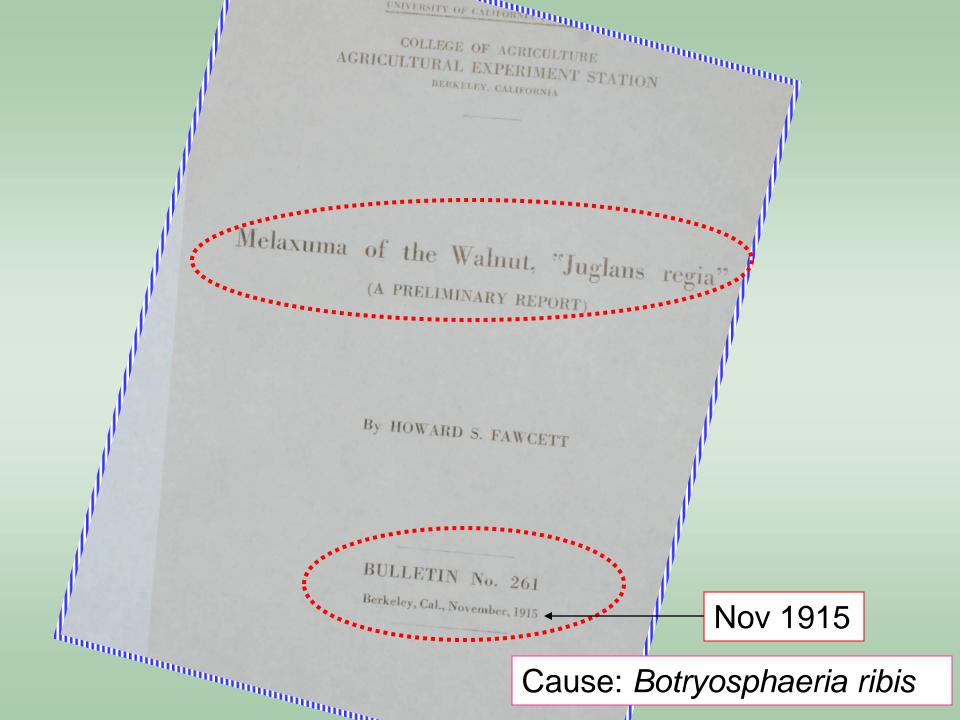
Lorene Doster


UNIVERSITY OF CALIFORNIA

Kearney Agricultural Research and Extension Center & & University of California Cooperative Extension

Cooperating Farm Advisors and IPM Specialist (major)

Janine Hasey, Yuba/Sutter Kathy Anderson, Stanislaus Rick Buchner, Tehama Elizabeth Fichtner, Tulare William Coates, San Benito Kris Tollerup, Kearney








Branch wilt is caused by *Hendersonula toruloidea* New name: *Neoscytalidium dimitiatum*

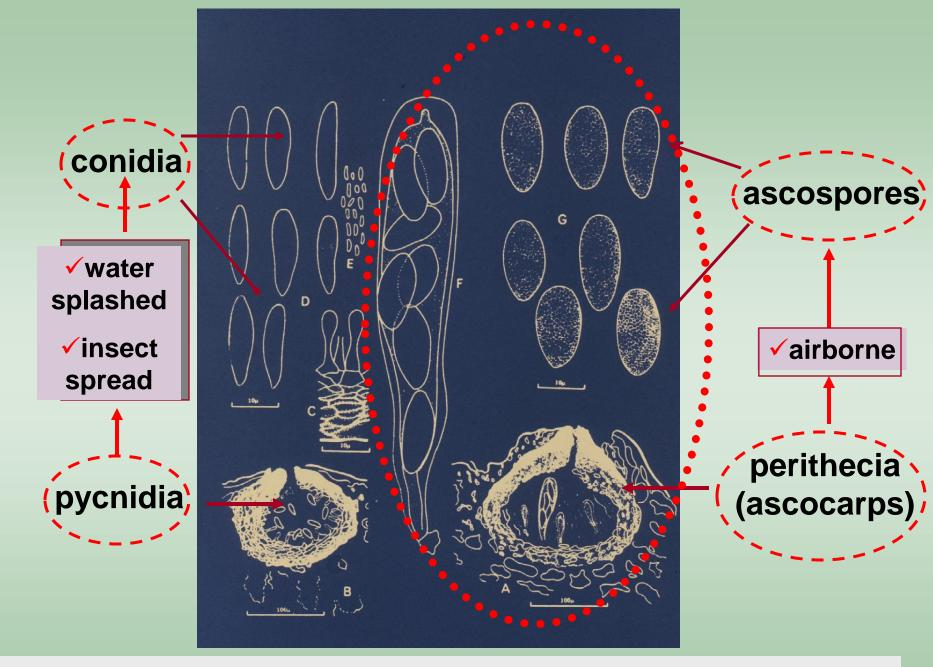
It looks very similar to branch wilt

1. Blighted branches by Botryosphaeria

Six types of symptoms associated with Botryosphaeria/ Phomopsis cankers & blights:



Cankers, pycnidia, and *Botryosphaeria* in walnut branches




Botryosphaeria reproductive structures in walnut


2. Active infections of fruit and leaves (Actual "Botryosphaeria blight")

September 15, 2011, Stanislaus Co.





Botryosphaeria blight

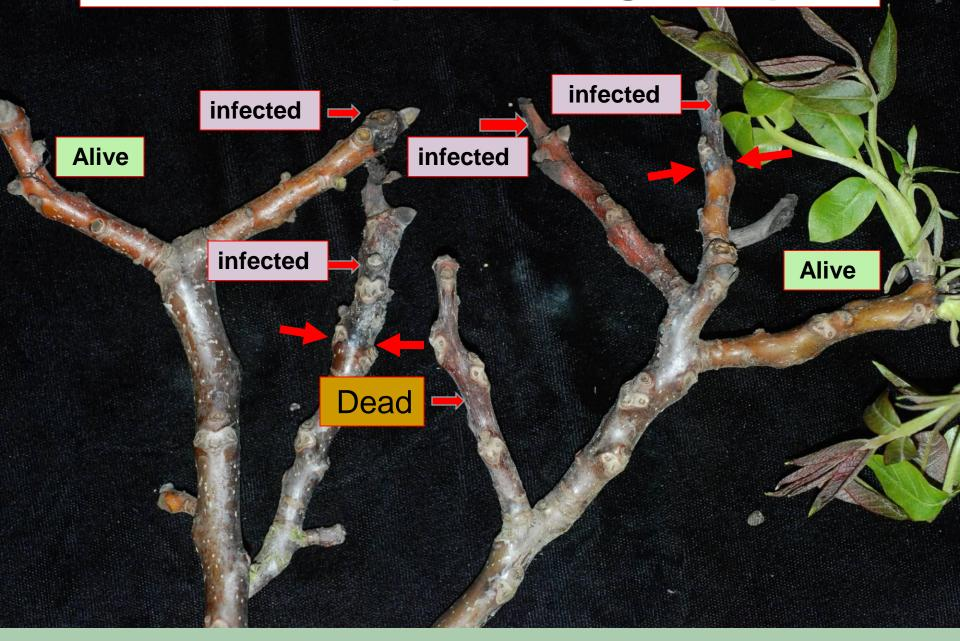


Symptoms during the growing seasons 2012 & 2013




Botryosphaeria fruit blight: Notice peduncles attached!

3. Cankers in spurs — blighted spurs



Botryosphaeria kills buds



4. Walnut Blight & Botryosphaeria





Botryosphaeria



Phomopsis



Incidence of fungal pathogens isolated from blighted fruit (collected from trees & ground)

Orchard	Collection	Walnut blight	Botryosph. /Phom (%)	Fusarium (%)	Alternaria (%)	Aspergillus (%)	Gloeosporium & Colletotrichum (%)
1	Tree 🤞	+	20		40	28	
2	Tree	-	12		12	72	
3	Tree 📢	+	11	29	34		
4	Tree	ND	80	10	10		
1	Ground	···.t	67	67	50	67	33
4	Ground	ND	50	50	25		

Incidence of fungal pathogens isolated from blighted fruit collected from trees

Orchard	Collection	Walnut blight (%)	Botryosph. /Phom (%)	Fusarium (%)	Alternaria (%)	Aspergillus/ Penicillium (%)	Gloeosporium & Colletotrichum (%)
1	Tree 📢	+20	10	80	60	20	
2	Tree	+10	10	80	30	50	
3	Tree 📢	+10	20	40	60	·	
4	Tree 📢	+20	30	50	30	10	
5	Tree	-	50	10	60	40	
6	Tree	-	0	70	30	10	
7	Tree 📢	+	0	80	30	10	

Is walnut blight an entry for Botryosphaeria infections?

More examples:

Fi	ruit Sample # 13091 (18 Jul 2013)	Fruit Sample: 1 Aug 2013 (Tehama Co.)			
26%	Walnut blight	32%	Walnut blight		
39%	Botryosphaeria	30%	Botryosphaeria		
22%	Botryosphaer. + Aspergillus	40%	Alternaria		
17%	Alternaria	8%	Fusarium		
35%	Fusarium	8%	Aspergillus niger		
		4%	Phomopsis		

Dec	ayed walnut fruit during the season
	1. Walnut blight
	2. Botryosphaeria
	3. Phomopsis
	4. <i>Fusarium</i> spp.
	5. Alternaria spp.
	6. Aspergillus niger
7	. Gleosporium spp.; 8. Colletotrichum
	acutatum

The association of **walnut blight** with **Botryosphaeria** & other fungi needs to be studied in detail...




Botryosphaeria sp.



Shell staining and kernel decay

5. Cankers assoc. with pruning wounds





cv. Howard

Plenty of light; no shade; however, a lot of dead wood!

6. Branch canker & dieback

Identification and distribution of **Botryosphaeriaceae** from

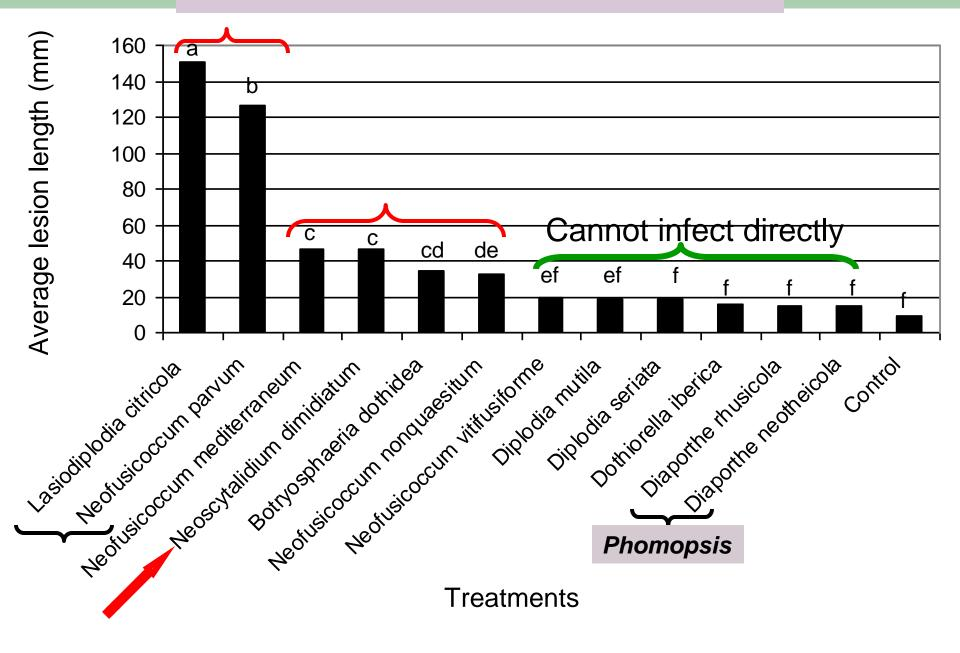
California walnuts (2012 & 2013)

Species name	# isol.	Distribution /County			
1. Botryosphaeria dothidea	4	Butte, Glenn, Yuba			
2. Neofusicoccum parvum	6	Butte, Stanislaus, Yolo			
3. Neofusicoccum mediterraneum	138	Butte, Glenn, Sutter, Yuba, Colusa, Yolo, Merced, San Joaquin, Tulare, Fresno, Stanislaus			
4. Diplodia mutila	6	Tulare, Ventura, Yolo			
5. Neofusicoccum nonquaesitum	4	Colusa, Sutter, Yuba			
6. Neofusicoccum vitifusiforme	3	Fresno			
7. Diplodia seriata	13	Fresno, San Benito, Kings, Merced, Tulare			
8. Dothiorella iberica	1	Yolo			
9. Lasiodiplodia citricola	2	Stanislaus			
10. Neoscytalidium dimitiatum (=Hendersonula toruloidea)	The I	oranch wilt fungus			
1. Diaporthe rhusicola (Phomopsis)	6 Kings, Stanislaus, Sutter, Butte				
2. Diaporthe neitheicola	1	Stanislaus and other counties			

Summary of Botryosphaeriaceae in nut crops – California

Fungal species	Walnut	Pistachio	Almond
Botryosphaeria dothidea	< <u>+</u>	+	+
Neofusicoccum parvum	<	+?	+
Neofusicoccum mediterraneum	< +	+	+
Diplodia mutila	+		
Neofusicoccum nonquaesitum	+		+
Neofusicoccum vitifusiforme	+	+	
Diplodia seriata	< <u>+</u>	+	+
Dothiorella iberica	< <u>+</u>	+	+
Lasiodiplodia citricola	+	+	
Neoscytalidium dimitiatum (Hendersonula toruloidea)	+		+
Diaporthe rhusicola (Phomopsis)	<:	+	+
Diaporthe neitheicola (Phomopsis)	+		

Pathogenicity tests on shoots



Pathogenicity tests on shoots

inoculation

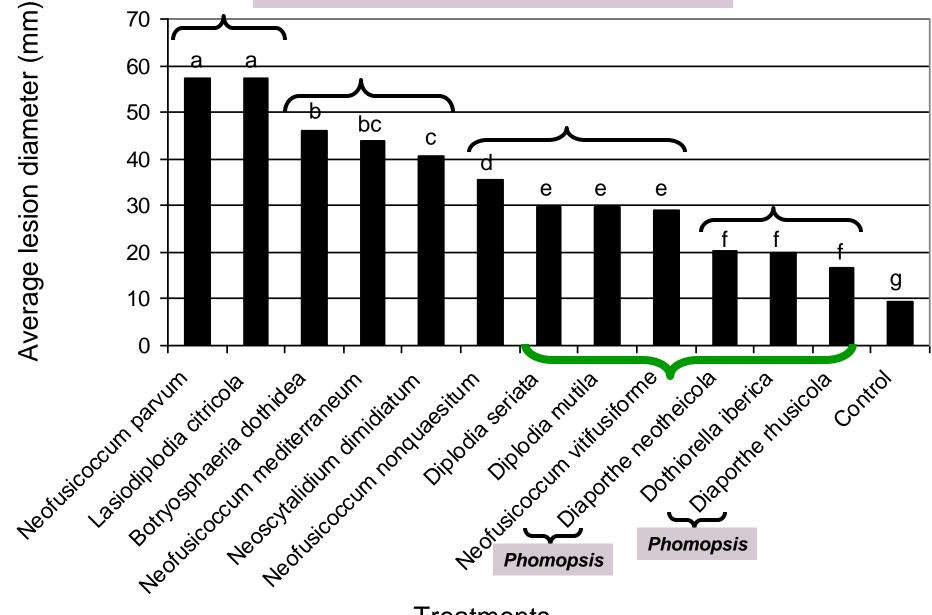
Lasiodiplodia citricola inoculated on cultivar Vina after 3 weeks

After artificial inoculation



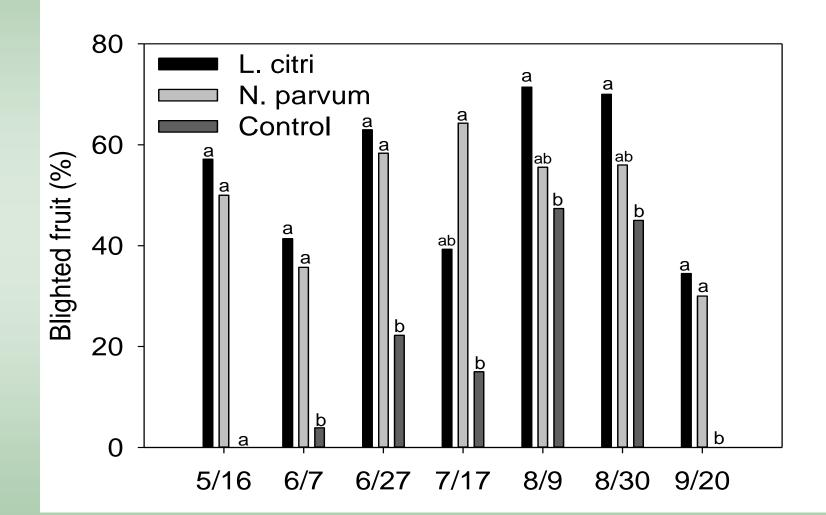
Pathogenicity tests on fruit

Pathogenicity tests on fruit



Treatments

Periodic inoculations of walnut fruit with Lasiodiplodia citricola or Neofusicoccum parvum - 2013



... after wounding...

Incidence of fungal pathogens isolated from blighted fruit (collected from trees & ground)

Orchard	Collection	Walnut blight	Botryosph. /Phom (%)	Fusarium (%)	Alternaria (%)	Aspergillus (%)	Gloeosporium & Colletotrichum (%)
1	Tree 🧯	+	20		40	28	
2	Tree		12		12	72	
3	Tree 🧯	···.+	11	29	34		
4	Tree	ND	80	10	10		
1	Ground	+	67	67	50	67	33
4	Ground	ND	50	50	25		

It seems that walnut blight can serve as an entry for Botryosphaeria infections ...

Natural wounds in the field during a) the season, b) at harvest and c) postharvest

Leaf scars

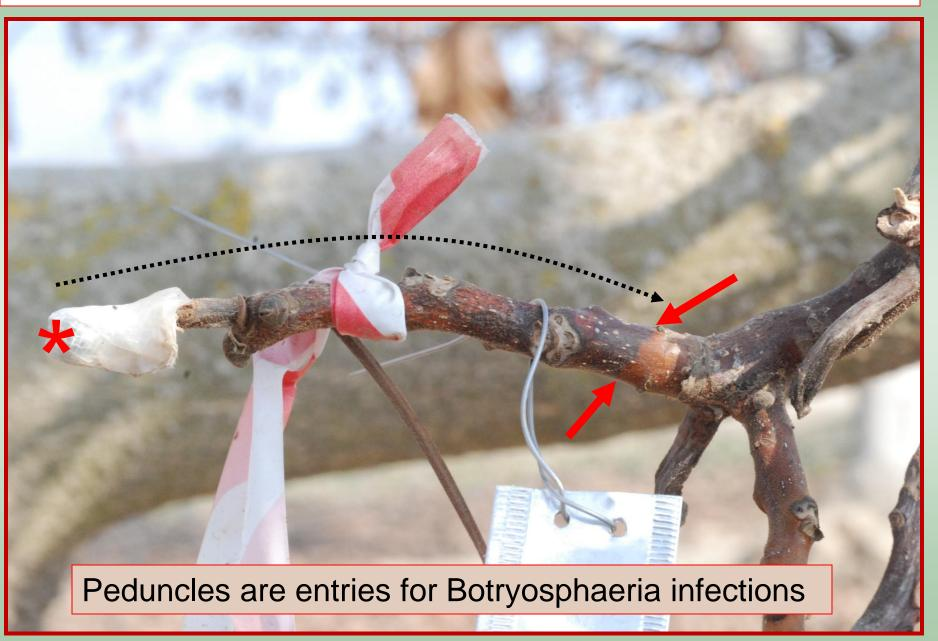
Fruit scars when walnuts drop

Inoculations in the field

Inoculation of peduncles with Botryosphaeriaceae

Peduncles are entries for Botryosphaeria infections

Inoculation of peduncles with Botryosphaeriaceae

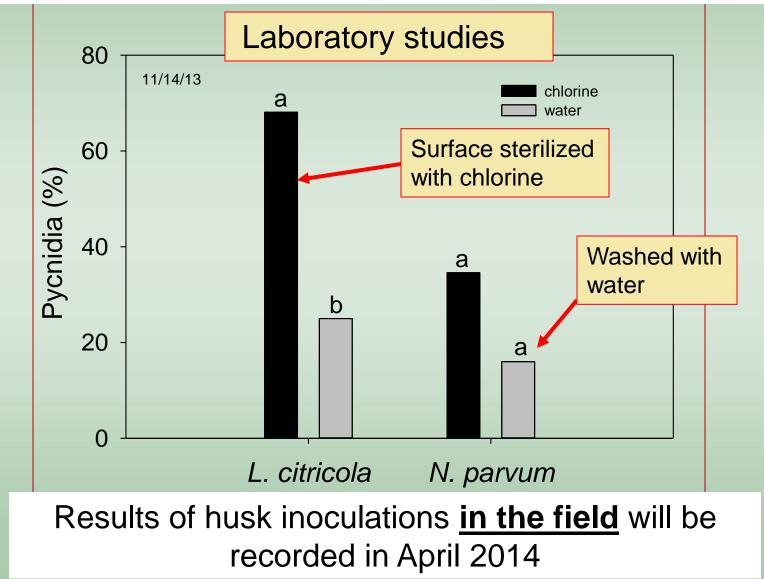


Healthy peduncle

Infection of husks by Botryosphaeriaceae

Inoculation of husks

Inoculation of **walnut husks** with *Lasiodiplodia citricola* and *Neofusicoccum parvum* - 2013



Effects of walnut scales on Botryosphaeria

walnut scales

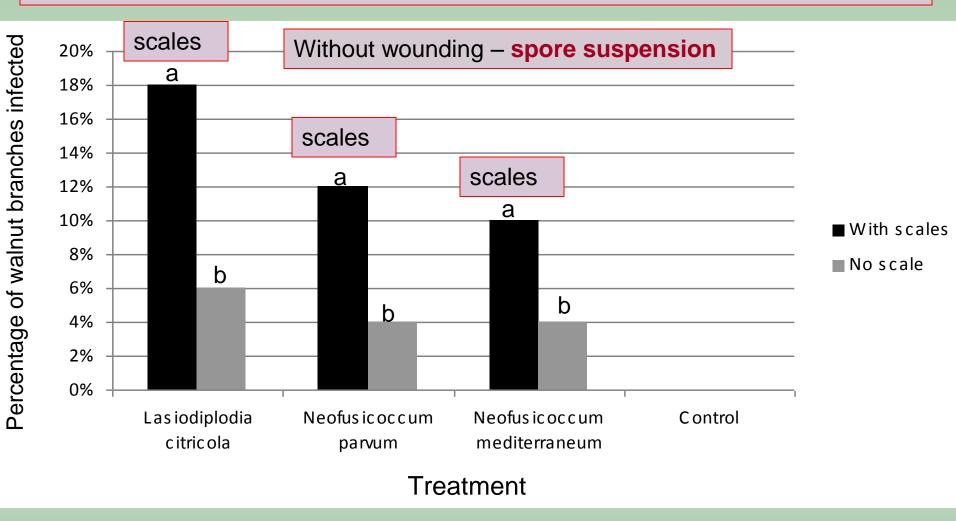
Injuries from scales

Necrotic lesions

- ✓ Walnut scale
- ✓ San Jose scale
- ✓ European fruit lecanium
- ✓ Italian pear scale

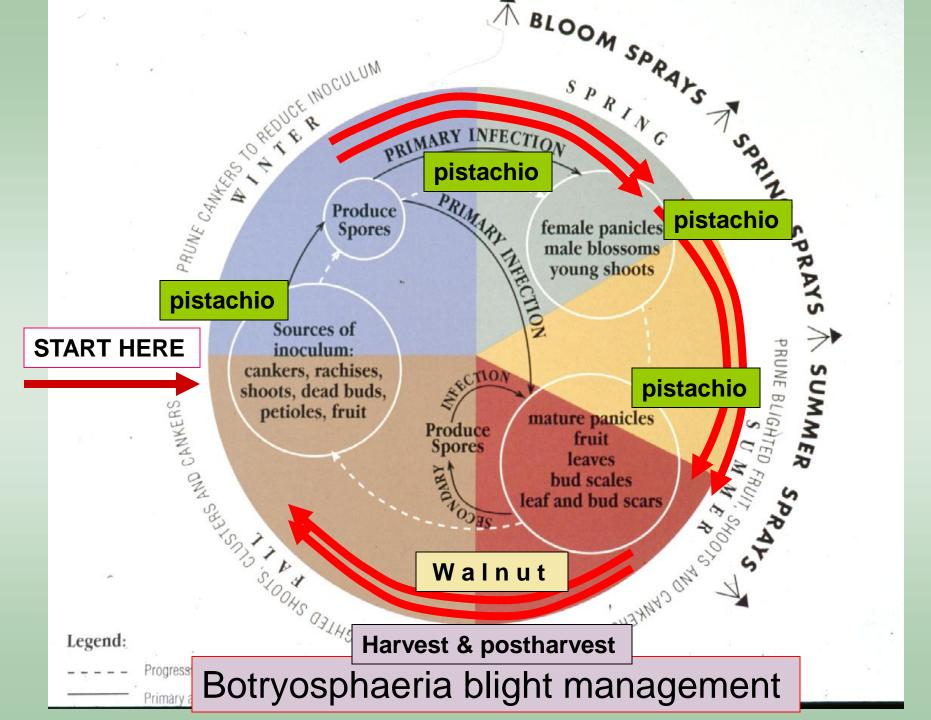
More than 50% of necrotic lesions had *Botryosphaeria* spp.!

Effect of walnut scales on infection of walnut shoots by Botryosphaeriaceae (cv. Vina)



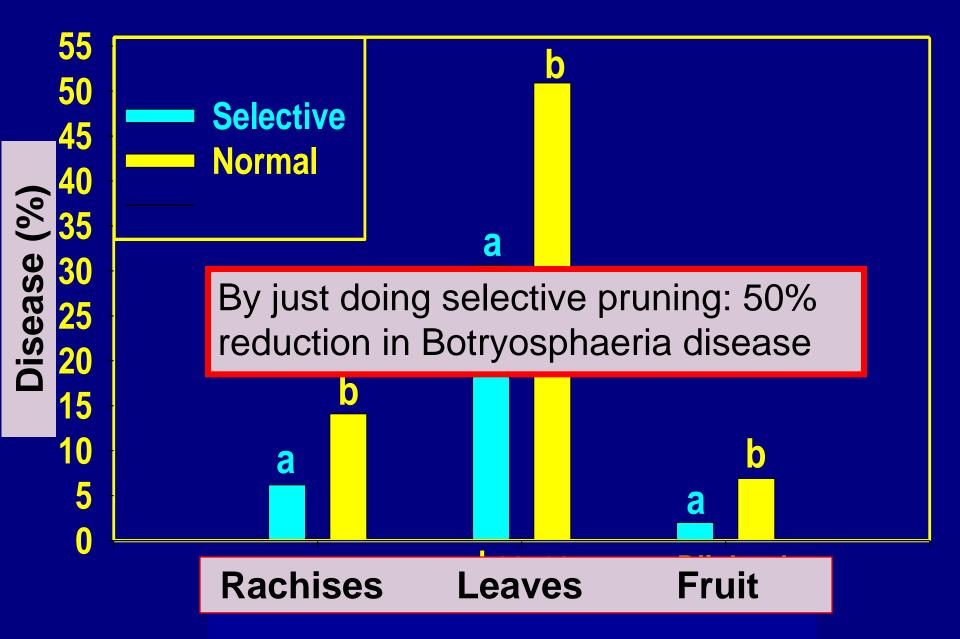
✓60-75% more shoots were infected when scales were present than when scales were not present

Management of Botryosphaeria and Phomopsis blight and canker

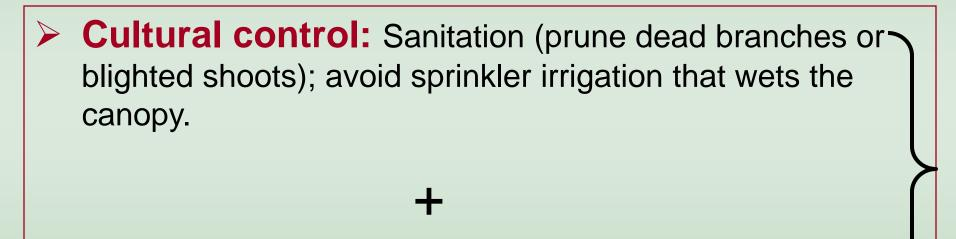


Sanitation by pruning

Removel of Bd Cankers by Pruning



Management of Botryosphaeria and Phomopsis blight and canker



Chemical control: Apply effective fungicides (no resistance in these fungi!)

Fungicides registered for Botryosphaeria blight in pistachio			
Fungicide	Active ingredient	Efficacy	
Adament	trifloxystrobin+tebuconazole	+++	
Abound	azoxystrobin	++++	
Bravo	chlorothalonil	++	
Bumper/Tilt	propiconazole	++	
Cabrio	pyraclostrobin	THES, AND BIOLOGICALS	
Gem	trifloxystrobin	FUNGICIDES, BACTERICIDES, AND BIOLOGICALS FUNGICIDES, BACTERICIDES, AND BIOLOGICALS DECIDIOUS TREE FRUIT, NUT, DECIDIOUS TREE FRUIT, NUT, STRAWBERRY, AND VINE CROPS 2012	
Quash	metconazole	+++	
Inspire Super	difenoconazole + cyprodinil	++++	
Pristine	boscalid + pyraclostrobin	PEACH/NECTARINE PISTACHIO PUMP	
Quilt-Xcel	azoxystrobin + propiconazole	ALMOND ALMOND APPLE/PEAR APPLE/PEAR APPLE/PEAR APPLE/PEAR APPLE/PEAR APPLE/PEAR APPLE/PEAR PLUE PL	
Scala	pyrimethanil	GRAD FRUIT KIWIFRUIT Jun Maskawe, Professor University of Colloring Processor University of Colloring Processor	
Switch	cyprodinil + fludioxonil	Doug Guber, Law Guber,	
Tebuzol	tebuconazole	+++ http://www.ipm.ucdavis.edu	
Topsin-M	thiophanate-methyl	++	
Copper	copper	+/-	
Luna Experience	fluopyram + tebuconazole	++++	
Luna Sensation	fluopyram + trifloxystrobin	++++	
Fontelis	penthiopyrad	++++	

Fungicides and rates applied to control Botryosphaeria blight of walnut (Butte Co.; MM grower)

Fungicide	Active ingredient	Amount/acre
Fontelis	20.4% penthiopyrad + R-11	20 oz
Pristine	12.8% pyraclostrobin + 25.2% boscalid + R-1	1 14.5 oz
Luna Experience	17.6% fluopyram + 17.6% tebuconazole	9.6 fl oz
Luna Sensation	21.4% trifloxystrobin + 17.6% fluopyram	7.6 fl oz
Abound	22.9% azoxystrobin	12.0 fl oz
Quadris Top	18.2% azoxystrobin + 11.4% difenoconazole	14.0 fl oz
Quilt Excel	13.5% azoxystrobin + 11.7% propiconazole	21 fl oz
Untreated		

Spray dates: 17 May; mid June; & mid July

On 25 October collected:

- peduncles
- current growth shoots

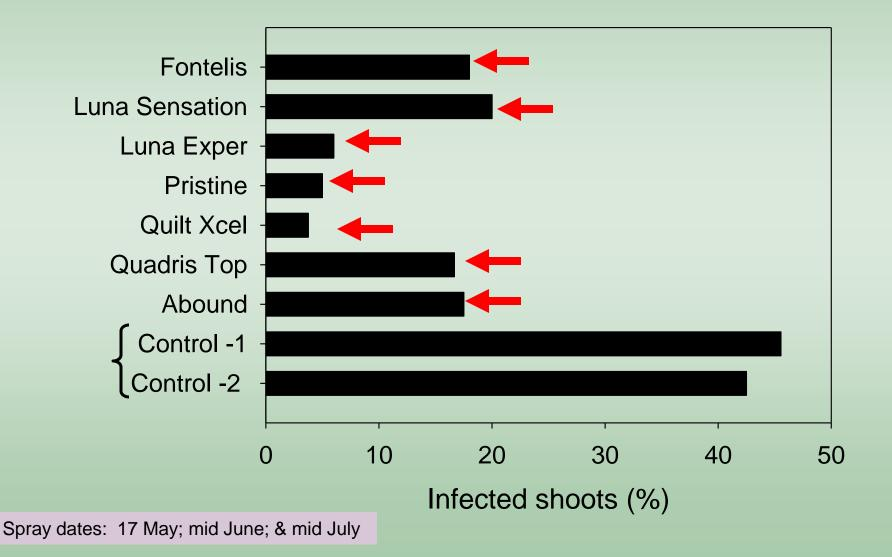
Partial infection of peduncles; some may be natural senescence



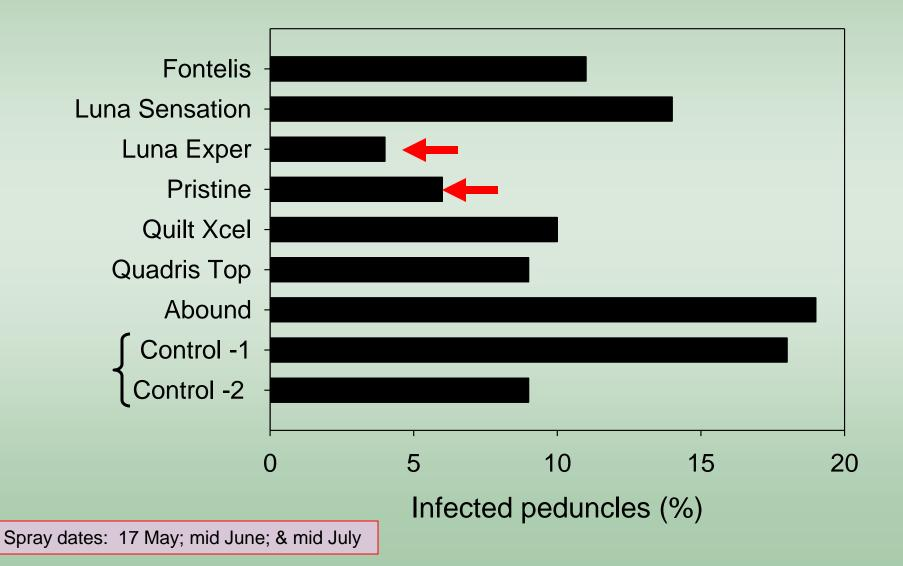
111

Infections that have moved from the peduncles into the sustaining shoot

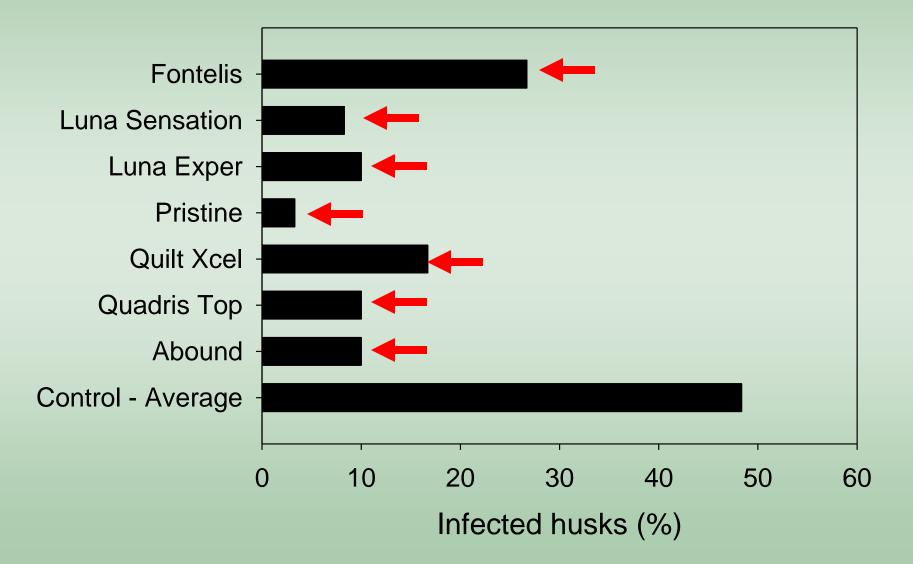
Effects of fungicides on Botryosphaeria in walnut shoots (Butte Co.; MM grower)



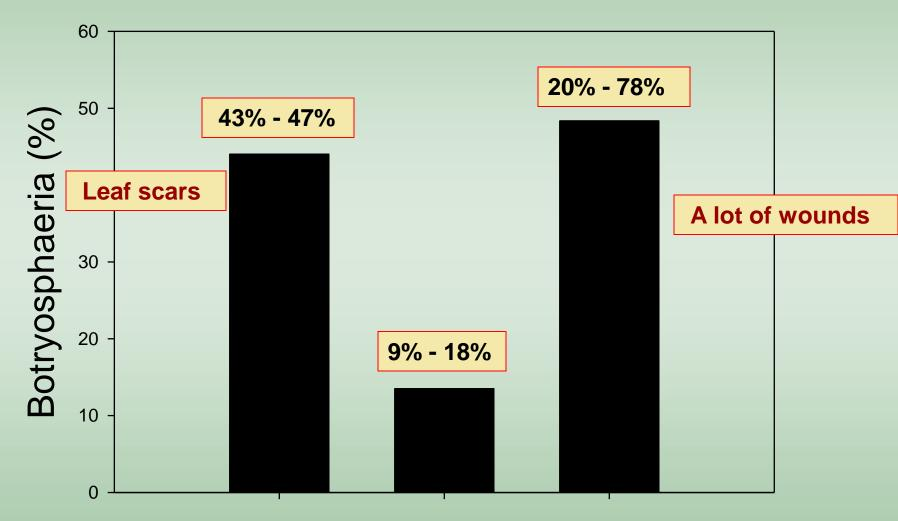
Effects of fungicides on Botryosphaeria in peduncles (Butte Co.; MM grower)



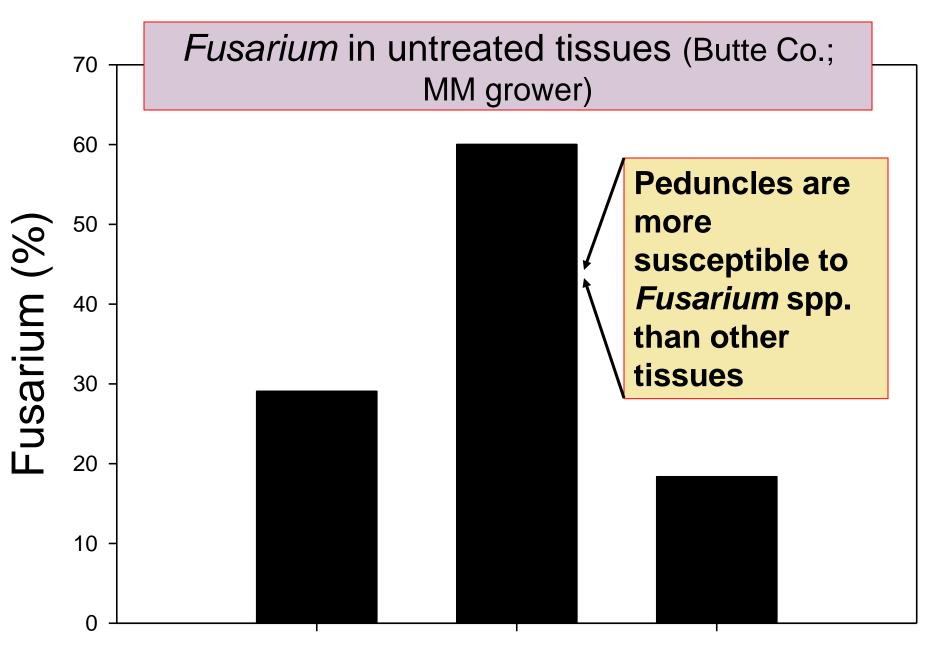
Effects of fungicides on Botryosphaeria in husks (Butte Co.; MM grower)



Botryosphaeria in untreated tissues (Butte Co.; MM grower)



Shoots Peduncles Husks



Shoots Peduncles Husks

Go back in the spring of 2014

1. Monitor canker size

2. Record dead buds



CONLCUSIONS

- ✓ 10 species of Botryosphaeriaceae (and at least 2 Phomopsis) can cause Bot/Phomopsis canker and blight in walnut.
- ✓ Four of them are very aggressive: Lasiodiplodia citricola, Neofusicoccum mediterraneum, Neofusicoccum parvum, & Botryosphaeria dothidea.
- ✓ Walnuts support the airborne ascospore stage of Botryosphaeria in addition to water-splashed pycnidiospores.
- Wounds (fruit & peduncle scars, leaf scars, pruning, and other wounds) can be infected.
- The effects of walnut blight on Botryosphaeria infection need to be studied further.

CONLCUSIONS

- Under dry weather conditions, low levels of disease symptoms during the growing season; symptoms develop mainly <u>at harvest & postharvest</u>.
- ✓ Walnut scales predispose shoots and favor infection by Botryosphaeriaceae.
- Some fungicides sprays during the season seem to reduce Botryosphaeria infections!
- ✓ Future research: Emphasis on latent infections on green fruit, the postharvest phase of the disease, and certainly the management of the disease.

